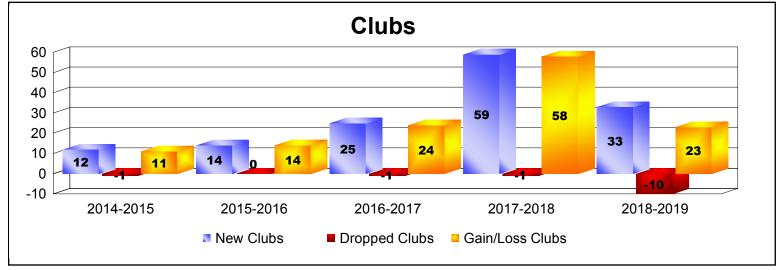
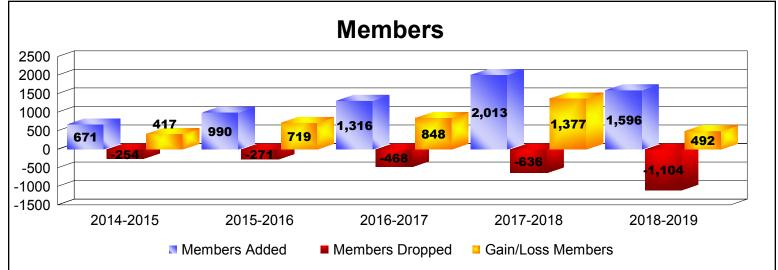
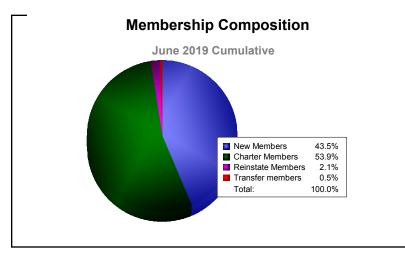
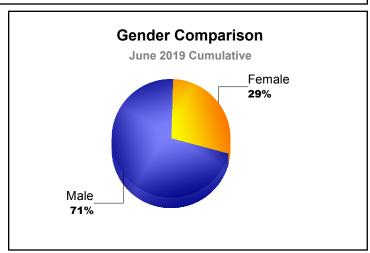
District 325A1 As of June 2019 Cumulative

Year	New Clubs	Dropped Clubs	Gain/ Loss Clubs	New Members	Charter Members	Reinstate Members	Transfer Members	Total Member Added	Total Members Dropped	Gain/ Loss Members
2014-2015	12	-1	11	368	291	10	2	671	-254	417
2015-2016	14	0	14	600	381	7	2	990	-271	719
2016-2017	25	-1	24	633	675	5	3	1316	-468	848
2017-2018	59	-1	58	597	1385	14	17	2013	-636	1377
2018-2019	33	-10	23	694	861	33	8	1596	-1104	492
Average	29	-3	26	578	719	14	6	1317	-547	771









MBR0065 Page 1 of 1 10/3/2019 3:10:01PM